In Search Of Environmental, Social, and Governance (ESG) Investments

November 2021

David Breese

ESG Investor Tools

ESG Investment Selection Through:

Ratings

Tools

ESG Selection Tools

Goal

Generate positive outcomes beyond good returns for people and planet.

Tool Use

Ranges from excluding companies

Choosing best-in-class operators

Supporting sustainability themes

ESG Information Challenge

How do individual investors get access to ESG data?

- ESG Data covers a broad range of information
- Information not subject to well defined terms
- Difficult for the individual investor to research within available corporate data

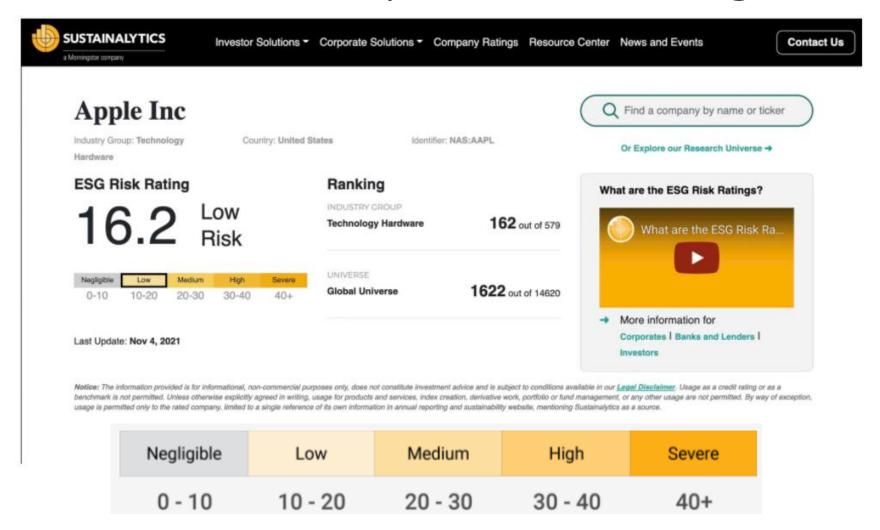
...however, ESG Information and Ratings are available from major financial and investment sources.

Here are some free, online socially responsible investing (SRI) and ESG tools to help a sustainable investing portfolio.

Sources of Tools

- Sustainalytics ESG Ratings
- As You Sow-Invest Your Values
- USSIF Sustainable Investment Mutual Funds and ETFs Chart
- ETF.com ESG Ratings
- Morningstar ESG Screener
- S&P Global ESG Screen
- Refinitiv ESG Scores
- Charles Schwab SRI Screen
- Value Line Climate Change Investing Service
- MSCI ESG Ratings & Climate Search Tool

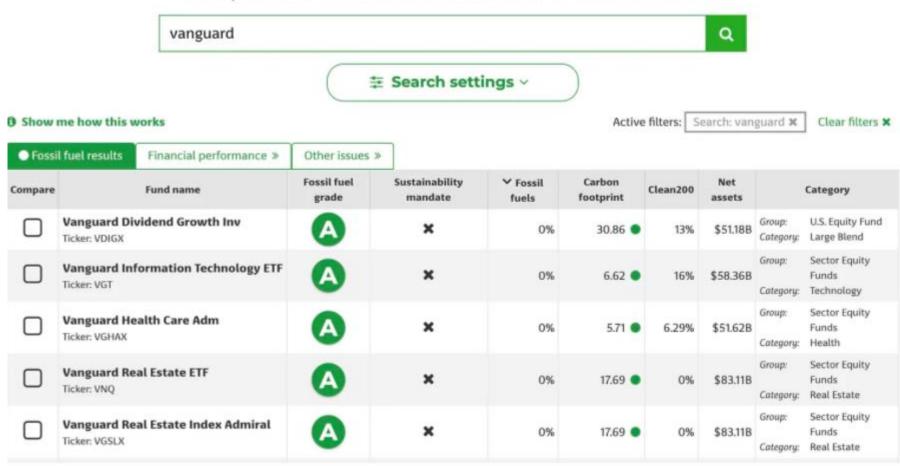
Source: Sustainalytics ESG Ratings



Source: As You Sow

Search mutual funds and ETFs

Compare the fossil fuel investments of different funds



Source: As You Sow



Plan name: Apple 401(k) Plan

Default option BlackRock Global LifePath Index series



Updated October 2021



Source: US SIF

Sustainable Investment Mutual Funds and ETFs Chart

This chart displays all sustainable investment mutual funds and ETFs offered by US SIF's institutional member firms. This public tool is meant for individual investors to compare cost, financial performance, screens and voting records of competing funds. All listed funds are open to new investors.

Quick facts about sustainable investment performance >

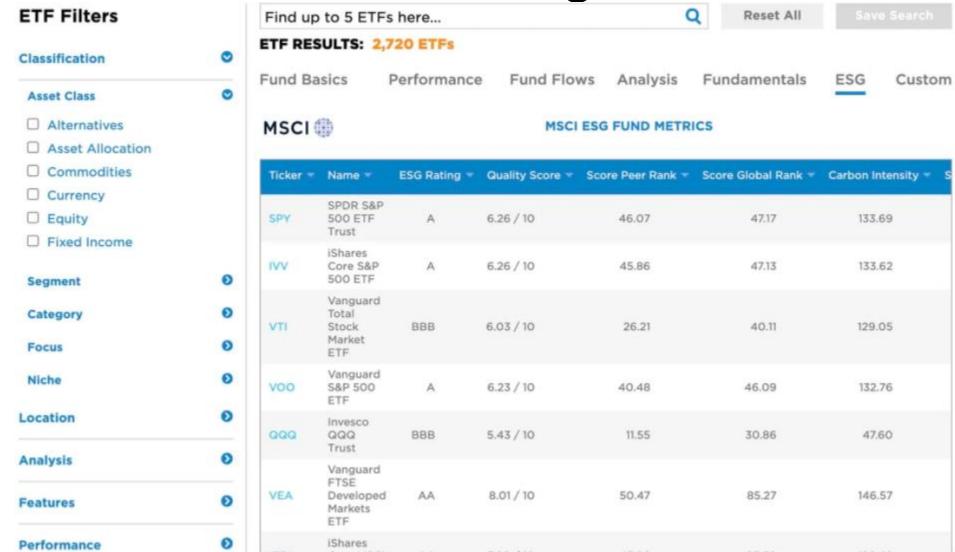
US SIF would like to thank Bloomberg LP for providing the financial performance data for this chart. Bloomberg LP, phone: 212-318-2000 or 415-912-2960; 731 Lexington Ave, New York, NY 10022. Bloomberg LP believes the information herein came from reliable sources but does not guarantee its accuracy.

Bloomberg

Bloomberg's Environmental, Social and Governance (ESG) Data Service provides multi-year, as-reported data on over 10,500 companies worldwide as well as supporting news, research, and analytics integrated into the core Bloomberg functionality. As the premier financial information provider for banks, corporations, governments and others, Bloomberg leverages its distribution platform to provide ESG data to improve transparency, liquidity and asset valuations.

Financial Performance Sc	reening & Ad	lvocacy	Pi	гоху Vo	ting	Acco	unt Mir	imums	•									
View funds by type: All Funds Showing 180 of 180 funds														Ir	nforma S	t ion cu Septeml		
KEY:		All infor						und or n	nanager	. This inf	ormation	has not	t been re	viewed	or appro	ved by I	JS SIF s	staff,
X No Investment: Excludes in engaged in this activity P Positive Investment: Seeks investments with positive imp area	5	Env	ironm	ent			Social			Gover	nance		P	roduct	ts			
R Restricted/exclusionary Investment: Seeks to avoid performers in this area	poorer				-													nent
C Combination of Positive and Restricted/exclusionary strate No Screens: Does not screet investments in this area	egies	Climate/Clean Tech	/Toxics	Environment/Other	Community Development	& EEO	ights	lations	tisk	sen	e Pay		elfare	Defense/Weapons			Other/Qualitative	Shareholder Engagement
* Has a formal policy restricting investment in fossil fuels Mutual Fund - Click name for back		Climate/	Pollution/Toxics	Environm	Commun	Diversity & EEO	Human Rights	Labor Relations	Conflict Risk	Board Issues	Executive	Alcohol	Animal Welfare	Defense/	Gambling	Торассо	Other/	Shareh
company, along with contact information	_	-		G	₩	=	řŤ	*	*		4	9	À	F	•	67	P	1
1919 Socially Responsive Baland A	ced Fund -	С	R	С	С	С	С	С	R	С	С			R		R		~
1919 Socially Responsive Balance	ced Fund -	С	R	С	С	С	С	С	R	С	С			R		R		✓
1919 Socially Responsive Balance	ced Fund - I	С	R	С	С	С	С	С	R	С	С			R		R		~
Access Capital Community Inves Fund A	stment	*	х		Р				х			х	х	х	х	х	✓	

Source: ETF.com ESG Ratings



Source: Morningstar and ESG Investing

Approach: Investors and sustainability concerns: applying exclusions, limiting ESG risk, seeking ESG opportunities, practicing active ownership, targeting sustainability themes, or assessing impact:

- Ratings
- ESG Screener

Source: Morningstar's ESG Risk Ratings

Measures the degree to which ESG risk could potentially put a company's enterprise value at risk.



ESG Risk Rating is as of MM-DD-YYYY. Sustainalytics Subindustry: Technology. Sustainalytics provides Morningstar with company ESG ratings and metrics on a monthly basis and as such, the ratings in Morningstar may not necessarily reflect current Sustainalytics' scores for the company.

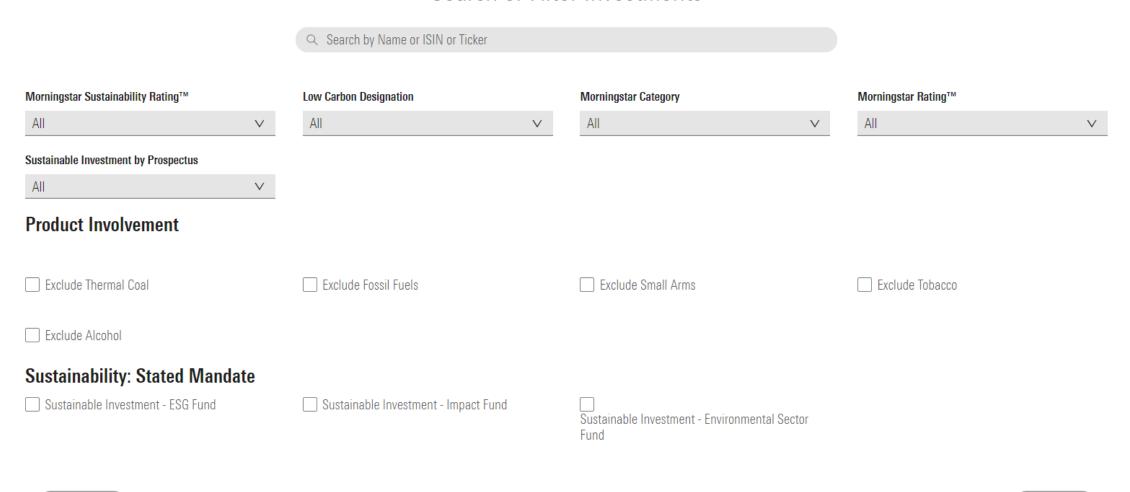
Source: Morningstar's ESG Screener

Used to identify candidates that support the investor's need to:

- Eliminate the Bad
- Emphasize the Good
- Take a More Hands-Off Approach
- Pursue Impact Investing

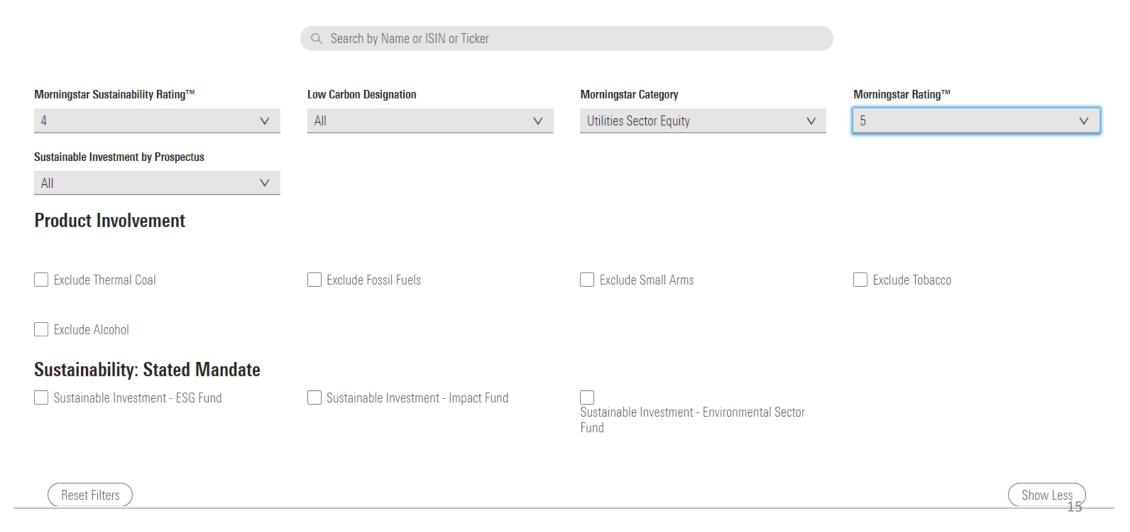
Source: Morningstar's ESG Screener

Search or Filter Investments



Utility Sector Investments with "4 Globes" and 5 Stars

Search or Filter Investments

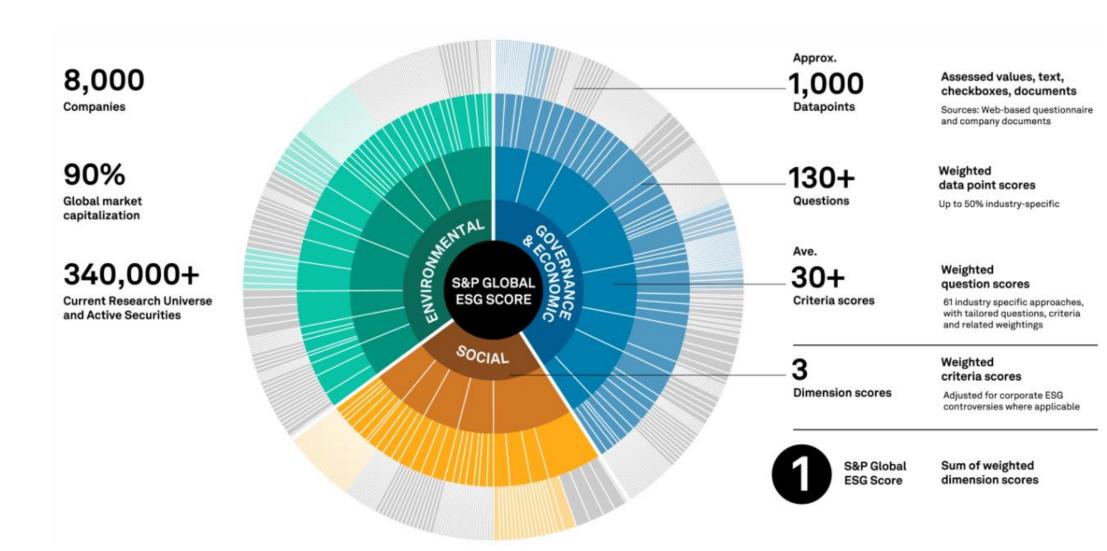


Results Listing

Review and Analyze Your Search Results

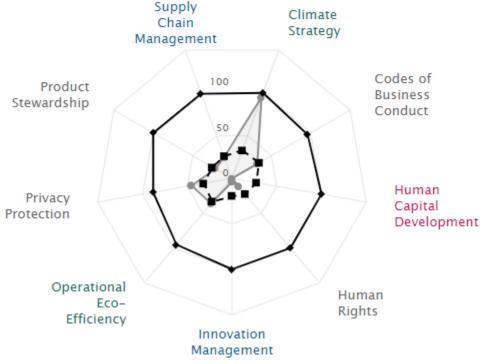
Overview ESG Met	rics Sustainab	ility: Stated Mandate	Product Involvement	Long Term Perform	ance Portfolio)			
0/7 ☑ (<u>≡</u> Ac	tions V								
Name	Morningstar Category	Sustainability Rating	Sustainability % Rank in Global Category	Historical Sustainability Score	Low Carbon Designation	Portfolio Sustainability Score	Portfolio Environmental Score	Portfolio Social Score	Portfolio Governance Score
PGIM Jennison Utility	Utilities Sector Equity	0000	29	28.71	False	28.05	12.92	8.72	5.40
PGIM Jennison Utility	Utilities Sector Equity	0000	29	28.71	False	28.05	12.92	8.72	5.40
PGIM Jennison Utility R6	Utilities Sector Equity	0000	29	28.71	False	28.05	12.92	8.72	5.40
PGIM Jennison Utility Z	Utilities Sector Equity	0000	29	28.71	False	28.05	12.92	8.72	5.40
Wells Fargo Util and Telecomms A	Utilities Sector Equity	0000	11	26.70	False	25.84	10.77	8.63	6.12
Wells Fargo Util and Telecomms Adm	Utilities Sector Equity	0000	11	26.70	False	25.84	10.77	8.63	6.12
Wells Fargo Util and Telecomms Inst	Utilities Sector Equity	0000	11	26.70	False	25.84	10.77	8.63	6.12

Source: S&P Global ESG Screen

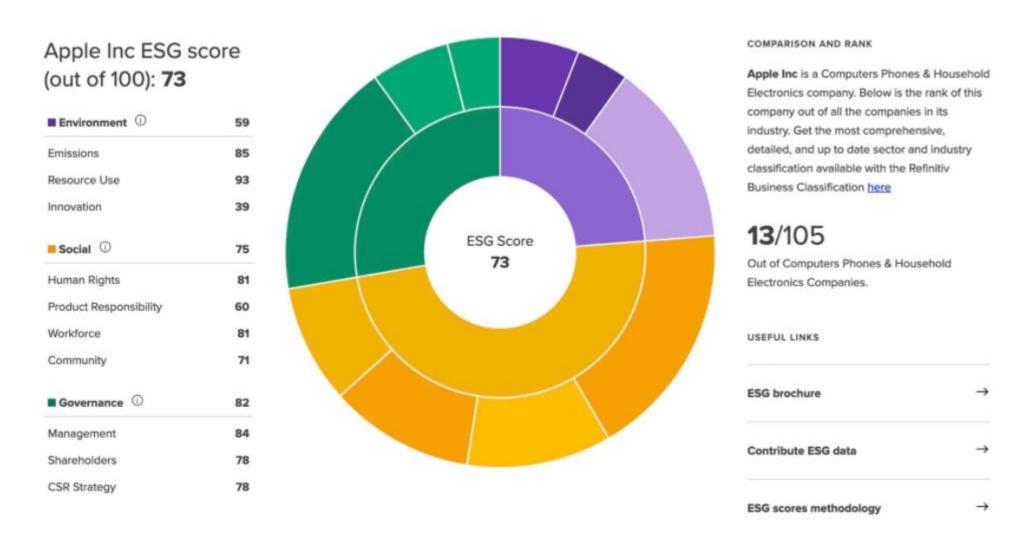


Source: S&P Global ESG Screen

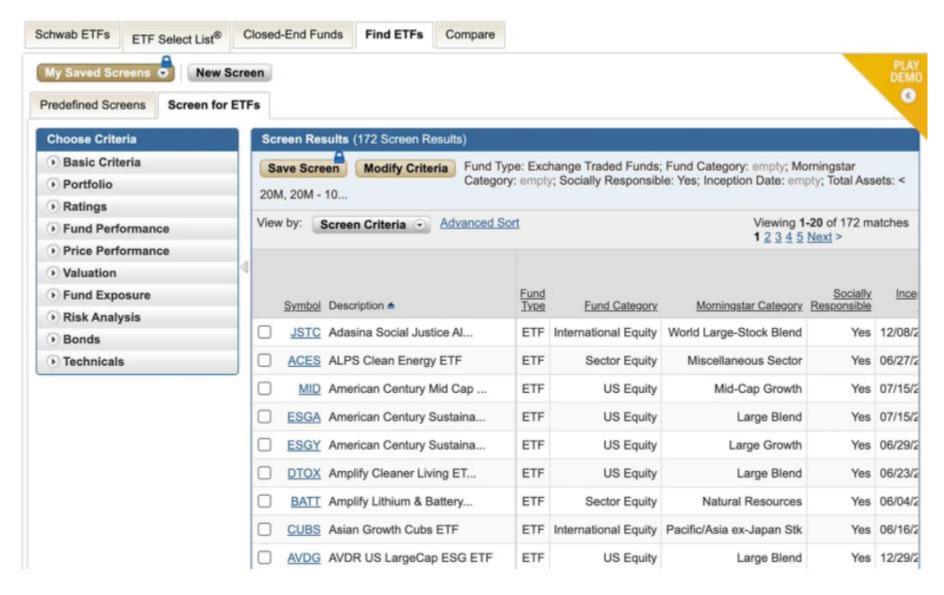




Source: Refinitiv ESG Scores



Source: Charles Schwab SRI Screen



Source: Value Line Climate Change Investing Service

Company	Ticker	Our Rec.	Industry	Market Cap (Mil. \$)	Stock Price	Dividend Yield	Current P/E	Inception Date
Beyond Meat	BYND	Hold	FOODPROC	6,724.00	104.41	0		3/8/2021
California Water	CWT	Buy	WATER	3,066.33	60.68	1.55	27.46	3/8/2021
Conagra Brands	CAG	Buy	FOODPROC	16,646.64	34.22	3.26	13.06	3/8/2021
Ecolab Inc.	ECL	Buy	CHEMSPEC	60,853.47	216.47	0.9	42.2	3/8/2021
Edgewell Personal Care	EPC	Hold	HOUSEPRD	2,048.25	35.89	1.59	12.38	3/8/2021
Emerson Electric	EMR	Hold	ELECEQ	57,192.72	97.34	2.13	24.15	3/8/2021
Essential Utilities	WTRG	Buy	WATER	11,508.71	46.95	2.33	28.45	3/8/2021
First Solar, Inc.	FSLR	Hold	POWER	10,001.43	97.52	0	29.64	3/8/2021
Kellogg	K	Hold	FOODPROC	22,267.30	63.11	3.57	15.62	3/8/2021
Lowe's Cos.	LOW	Buy	BUILDSUP	144,762.90	207.9	1.62	18.75	3/8/2021
Mueller Water Prod.	MWA	Hold	MACHINE	2,520.58	15.85	1.38	23.31	3/8/2021
Nikola Corp.	NKLA	Buy	HEAVYTRK	4,213.00	10.67	0		6/7/2021
NRG Energy	NRG	Buy	POWER	10,153.27	41.26	3.13	4.38	3/8/2021
Ormat Technologies	ORA	Buy	POWER	3,784.84	70.6	0.71	47.7	3/8/2021
Owens Coming	OC	Hold	BUILDING	9,102.80	90.05	1.18	9.93	3/8/2021
Pentair plc	PNR	Hold	DIVERSIF	12,413.19	72.41	1.07	20.81	3/8/2021
Republic Services	RSG	Hold	ENVIRONM	39,123.31	125.05	1.5	30.13	3/8/2021
TPI Composites	TPIC	Buy	POWER	1,221.93	32.06	0		9/7/2021
Trane Technologies plc	TT	Buy	MACHINE	42,020.86	177.21	1.34	29.83	8/23/2021
Waste Management	WM	Hold	ENVIRONM	63,795.56	153.99	1.52	30.25	3/8/2021

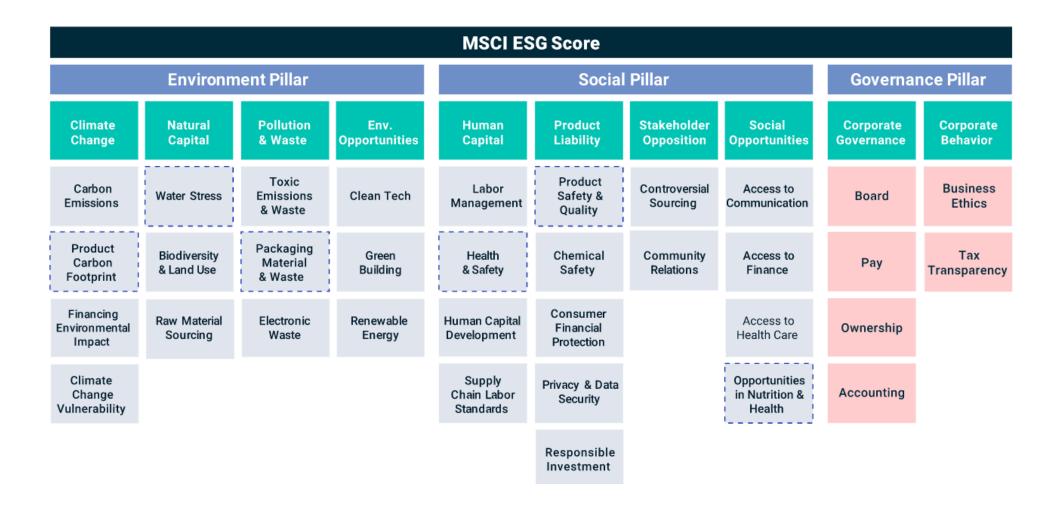
Source: MSCI

MSCI: Provides decision support tools and services for the global investment community

- **MSCI ESG Rating:** Uses a rules-based methodology to identify industry leaders and laggards according to their exposure to ESG risks and how well they manage those risks relative to peers. MSCI ESG Ratings range from leader (AAA, AA), average (A, BBB, BB) to laggard (B, CCC).
 - Thousands of data points across 35 ESG Key Issues
 - The Key Issues are weighted according to impact and time horizon of the risk or opportunity.
 - All companies are assessed for Corporate Governance and Corporate Behavior.
- ESG Indexes:

Methodology: "MSCI Global Environment Methodology February 2021 Index"

Source: MSCI ESG Ratings



MSCI ESG Ratings

CCC B BB BB A AAA

LAGGARD

A company lagging its industry based on its high exposure and failure to manage significant ESG risks

AVERAGE

A company with a mixed or unexceptional track record of managing the most significant ESG risks and opportunities relative to industry peers

LEADER

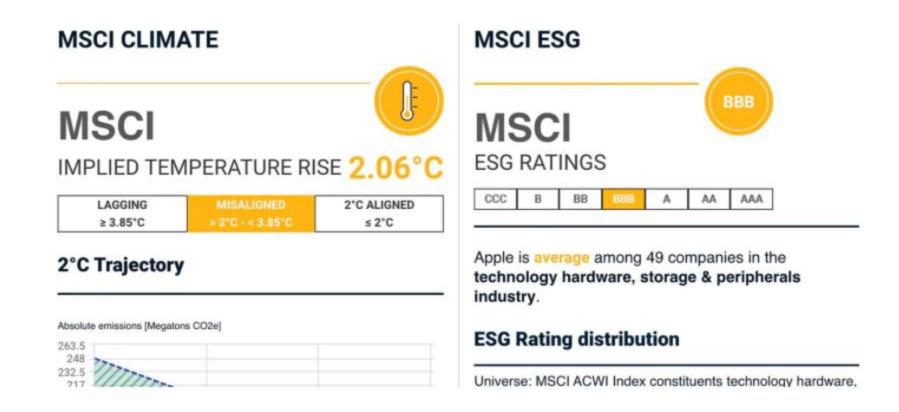
A company leading its industry in managing the most significant ESG risks and opportunities

Source: MSCI ESG Ratings & Climate Search Tool APPLE INC.

(AAPL)

Industry: Technology Hardware, Storage & Peripherals

Country/Region: United States of America



Source: MSCI ESG Indexes

MSCI Inc. is the world's largest provider of Environmental, Social and Governance (ESG) Indexes¹ with over 1,500 equity and fixed income ESG Indexes designed to help <u>institutional investors</u> more effectively benchmark ESG investment performance and manage, measure and report on ESG mandates.

- **MSCI Global Environment Index**: The MSCI Global Environment Indexes are comprised of securities of companies that derive at least 50% of their revenues from environmentally beneficial products and services.
- **MSCI Global Alternative Energy Index**: The MSCI Global Alternative Energy Index includes developed and emerging market large, mid and small cap companies that derive 50% or more of their revenues from products and services in Alternative energy.
- **MSCI Global Energy Efficiency Index:** The MSCI Global Energy Efficiency Index includes developed and emerging market large, mid and small cap companies that derive 50% or more of their revenues from products and services in Energy Efficiency.
- **MSCI Global Green Building Index:** The MSCI Global Green Building Index includes developed and emerging market large, mid and small cap companies that derive 50% or more of their revenues from products and services in Green Building.
- **MSCI Global Pollution Prevention Index:** The MSCI Global Pollution Prevention Index includes developed and emerging market large, mid and small cap companies that derive 50% or more of their revenues from products and services in Pollution Prevention.
- MSCI Global Sustainable Water Index: The MSCI Global Sustainable Water Index includes developed and emerging market large, mid and small cap companies that derive 50% or more of their revenues from products and services in Sustainable Water.

MSCI Index Example

""MSCI USA ESG Focus Index": The index is sector-diversified and targets companies with high ESG ratings in each sector. Tobacco and Controversial Weapons companies are not eligible for inclusion.

Individual investor participation is through funds that follow the various MCSI indices.

٦		О,	10	CON	ISTITI	IENT	C
	w	_	w	น.เมณ		JEN I	•

	Index Wt. (%)	Parent Index Wt. (%)	Sector
APPLE	5.98	6.02	Info Tech
MICROSOFT CORP	5.34	5.15	Info Tech
AMAZON.COM	3.69	3.80	Cons Discr
ALPHABET C	2.29	1.98	Comm Srvcs
FACEBOOK A	1.91	2.07	Comm Srvcs
ALPHABET A	1.77	2.05	Comm Srvcs
TESLA	1.66	1.62	Cons Discr
NVIDIA	1.46	1.32	Info Tech
JPMORGAN CHASE & CO	1.34	1.26	Financials
JOHNSON & JOHNSON	1.08	1.08	Health Care
Total	26.52	26.37	

							ALIZED	Since				
	1 Mo	3 Mo	1 Yr	YTD	3 Yr	5 Yr	10 Yr N	Since lay 31, 2006	Div Yld (%)	P/E	P/E Fwd	P/BV
MSCI USA ESG Focus	-4.87	0.20	30.00	14.92	17.24	17.66	17.04	10.82	1.37	25.03	20.96	4.70
MSCI USA	-4.72	0.41	30.51	15.34	16.74	17.31	16.82	10.70	1.35	25.92	20.97	4.70

Source: MSCI

From Ratings & Indexes To Investments

For Example From Seeking Alpha

- Fund Profile: Fidelity U.S. Sustainability Index Fund is
 - an open-end equity indexed mutual fund launched and managed by Fidelity Management & Research Company LLC. ...
 - The fund invests in public equity markets of the United States. The fund invests in stocks of companies operating across diversified sectors. The fund invests in growth and value stocks of companies across diversified market capitalization. It invests in stocks of companies that are deemed socially conscious in their business dealings and directly promote environmental responsibility.
 - The fund seeks to track the performance of the MSCI USA ESG Leaders Index.

Sources: The Dilemma Among Tools

- Are some more valid than others?
 - Validity is suspect: Greenwashing and lack of agreed standards
- Is it best to lean on one or two as being the more reliable?
 - Validity is more important now.
- Is it best to first identify which of the various tools more aligns with your personal priorities, and use those?
 - Yes, and there are tools to help

Investor Priorities

Improve The World		Improve Investments
What?		
Do No Harm	Make a Difference	Limit ESG Risk
How?		
Choose funds that use exclusionary strategies to limit exposure to controversial companies.	Choose funds that produce specific outcomes or thematic funds.	Use Morningstar Sustainability Ratings to identify funds with lower ESG risks.
Why?		
To avoid negative impact or invest in line with values-based principles.	To own companies making a positive impact.	To reduce exposure to long-term economic threats to companies' viability.



ESG Investing Requires Information

- Information exists but is not well defined and not easily available
- Sources like MSCI and Morningstar have evolving systems and services in place to aid the investor
- Ratings and Screeners provide insight to investments
- Considering ESG factors in investment decisions does not need to limit returns. Ref: https://www.ussif.org/performance

References

- MSCI: https://www.msci.com/our-solutions/esg-investing/esg-ratings
- Morningstar: https://www.morningstar.com/esg-screener#?filtersSelectedValue=%7B%7D&page=1&perPage=10&sortField=legalName&sortOrder=asc&universeld=FOUSA
- As You Sow-Invest Your Values: https://investyourvalues.org/
- USSIF Sustainable Investment Mutual Funds and ETFs Chart: https://charts.ussif.org/mfpc/
- Sustainalytics ESG Ratings: https://www.sustainalytics.com/esg-data
- ETF.com ESG Ratings: https://www.etf.com/etfanalytics/etf-finder
- S&P Global ESG Screen: https://www.spglobal.com/esg/solutions/data-intelligence-esg-scores
- Refinitiv ESG Scores: https://www.refinitiv.com/en/sustainable-finance/esg-scores
- Charles Schwab SRI Screen: https://www.schwab.com/research/etfs/tools/select-list
- Value Line: https://research.valueline.com/secure/dashboard
- ESG Investment Tools: https://www.kiplinger.com/investing/esg/603706/esg-tools-for-sustainable-investors?rid=EML-today&rmrecid=3590901062&utm_campaign=20211106-today&utm_medium=email&utm_source=today
- **Green Taxonomy Agreements**: https://www.ipe.com/news/ec-releases-eu-china-green-taxonomies-comparison/10056185.article

Backup

Greenwashing

Unsubstantiated or misleading claims about the sustainability characteristics and benefits of an investment product.

Sustainable Funds and Equities

- A fund may be more focused on company ESG evaluations than on product impact or broad sustainability themes. A firm like Tesla (TSLA) has ESG risks related to its employee relations, product governance, and overall corporate governance that may lead some sustainable funds to avoid it. Some funds, on the other hand, do take a broad thematic approach, looking specifically for companies like Tesla.
- Company-level ESG evaluations consider the positive and negative impacts of the products a company makes and sells; how that company manages its environmental challenges, its workforce, and supply chain; and the impact of its operations on the places where it operates, among other criteria. In sustainable funds that use broad ESG assessments, it's not uncommon for market-leading quality growth companies to be among the top holdings.