Omaha Stakes

At Uppson Downs

August 23, 2023

Data from Morningstar, August 17, 2023

(Horse Race -- International Stocks)

Jim Dann

OLLI Investment Forum

Warning!!

• This horse race is an illustration, not a recommendation.

• I have no credentials as an investment advisor. If you decide anything based just on this, you will have to explain to your friends how you did so based on a mythical "horse race" depicted by a guy who has difficulty matching his shoes in the morning. They will laugh at you.

 So save yourself the trouble. Make decisions based on your own objectives and research.

The Field:

Seven horses – 4 ETFs, 3 Managed Funds



VXUS Vanguard Total International ETF

IDEV iShares Core MSCI Int'l ETF

SCHF Schwab International Equity ETF

VEA Vanguard Developed Markets ETF

FIENX Fidelity Int'l Enhanced Index Fund Managed Index Fund Large Blend

DODFX Dodge and Cox Int'l Stock Managed Fund Large Value

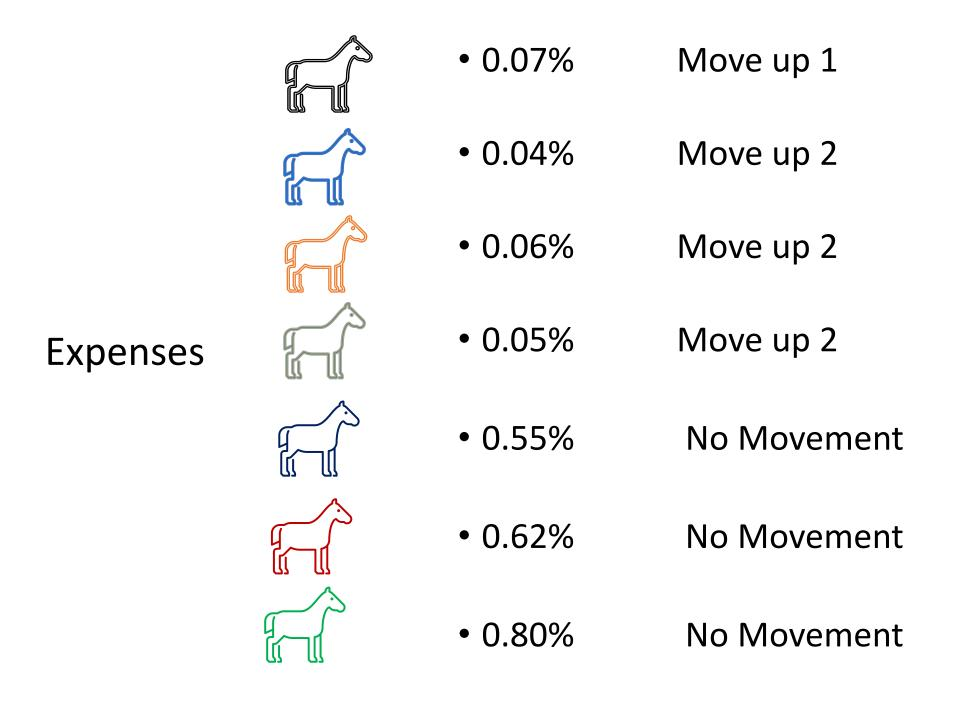
TROSX T. Rowe Price Overseas Stock Fund Managed Fund Large Blend

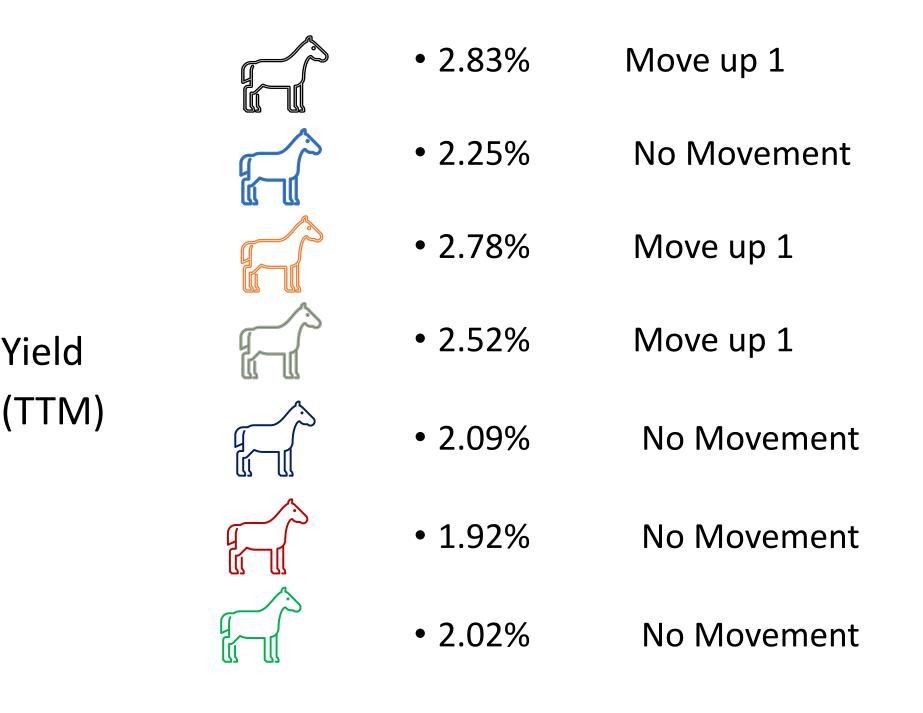


Evaluation Factors


- Expenses
- Yield
- 10-year Performance vs. Index
- Year to Date Performance
- 3 Year Performance
- Consistency (in Quartiles)
- Capture Ratios

- Risk (Standard Deviation)
- Risk/Reward (Sharpe ratio)
- Alpha
- Moat Evaluation
- Cash Flow Growth of Investments
- Profitability of Investments





Yield



• \$15,970 vs. \$15,876

No Movement

Incomplete

No Movement

• \$17,230 vs. \$15,876

Move up 1

• \$17,521 vs. \$15,876

Move up 1

• \$17,872 vs. \$15,876

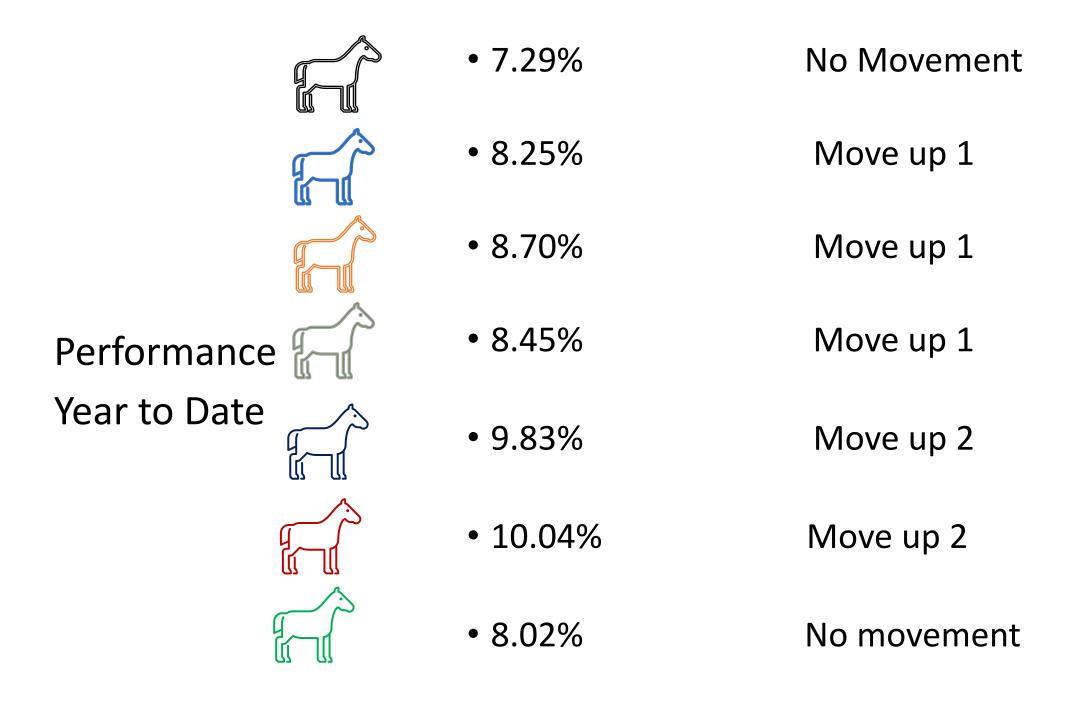
Move up 2

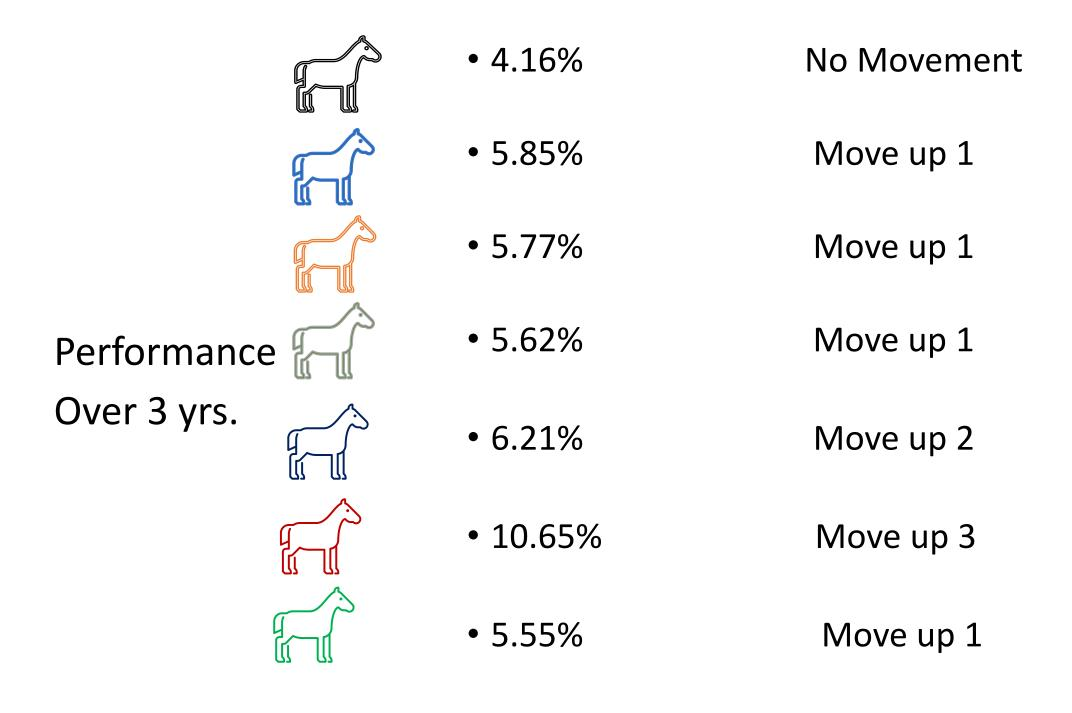
• \$17,606 vs. \$15,017

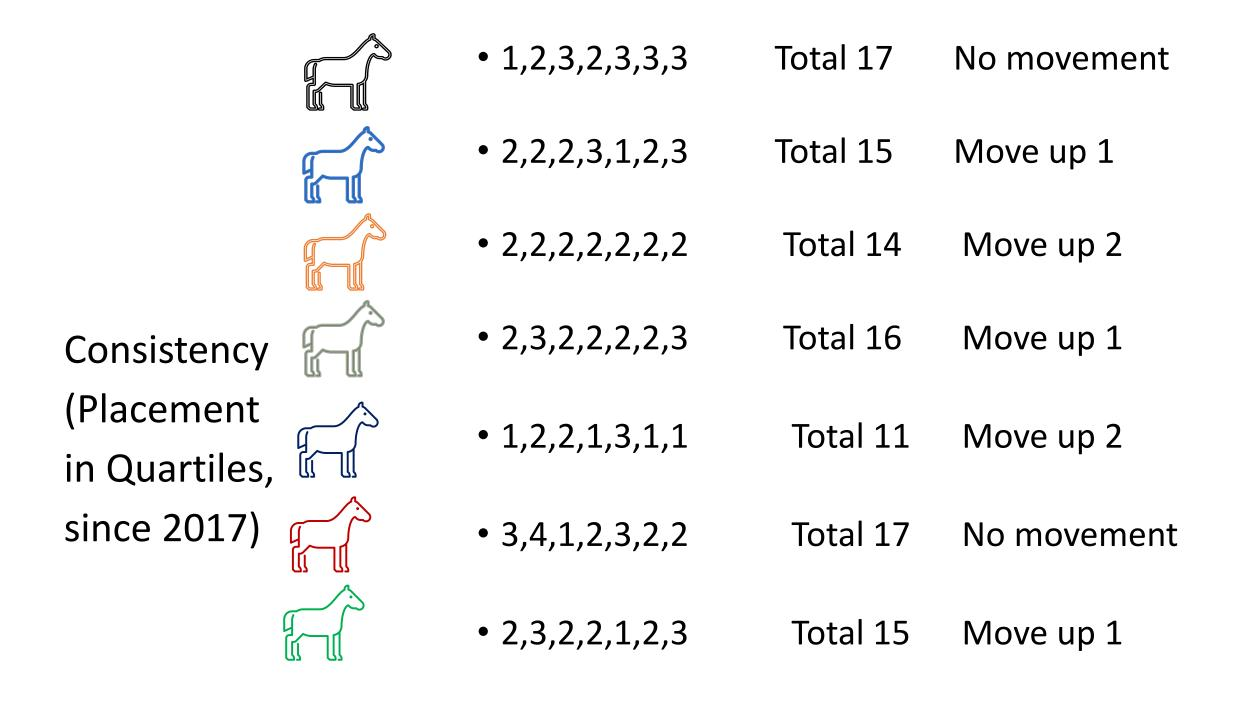
Move up 2

• \$17,247 vs. \$15,876

Move up 1







VXUS



IDEV



SCHF

VEA


About Halfway Through

DODFX


FIENX







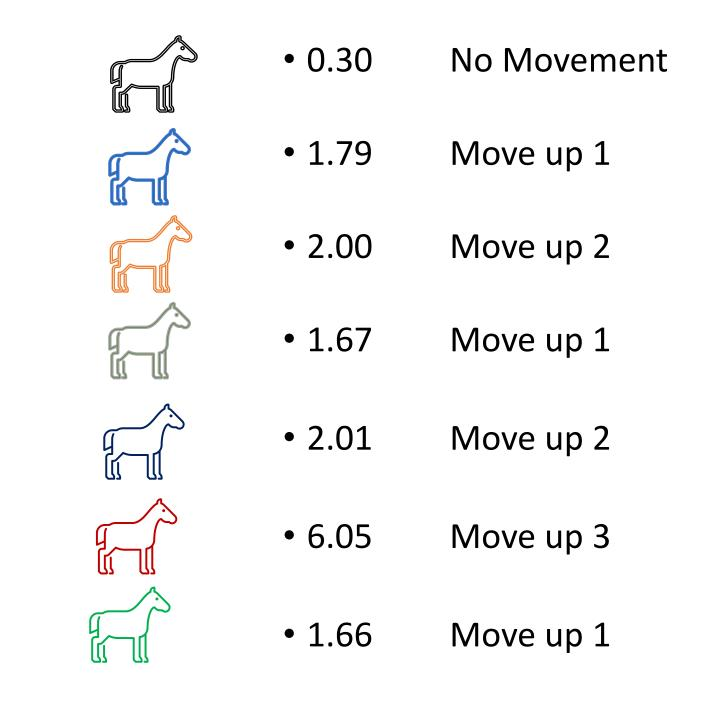





Capture

Ratios

- 104% in up mkt., 103% in down No Movement
- 116% in up mkt., 110% in down Move up 1
- 111% in up mkt., 104% in down Move up 1
- 115% in up mkt., 110% in down Move up 1
- 113% in up mkt., 106% in down Move up 1
- 127% in up mkt., 103% in down Move up 2
- 115% in up mkt., 110% in down Move up 1



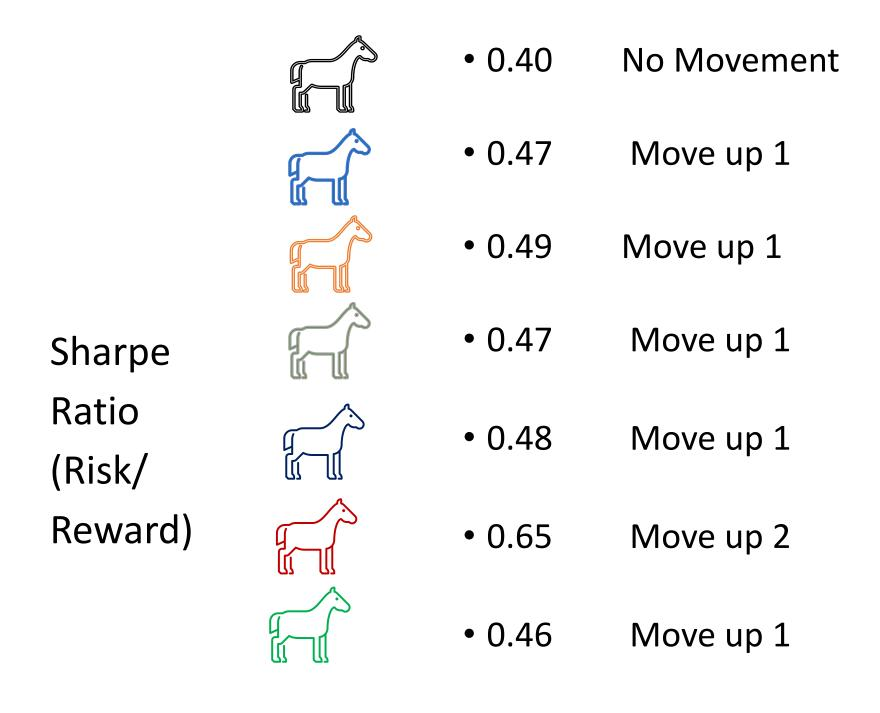
Alpha




Standard

Deviation

(risk)





Moats:

Wide,

None

Narrow,

VXUS



IDEV



SCHF

In the

VEA



DODFX

TROSX










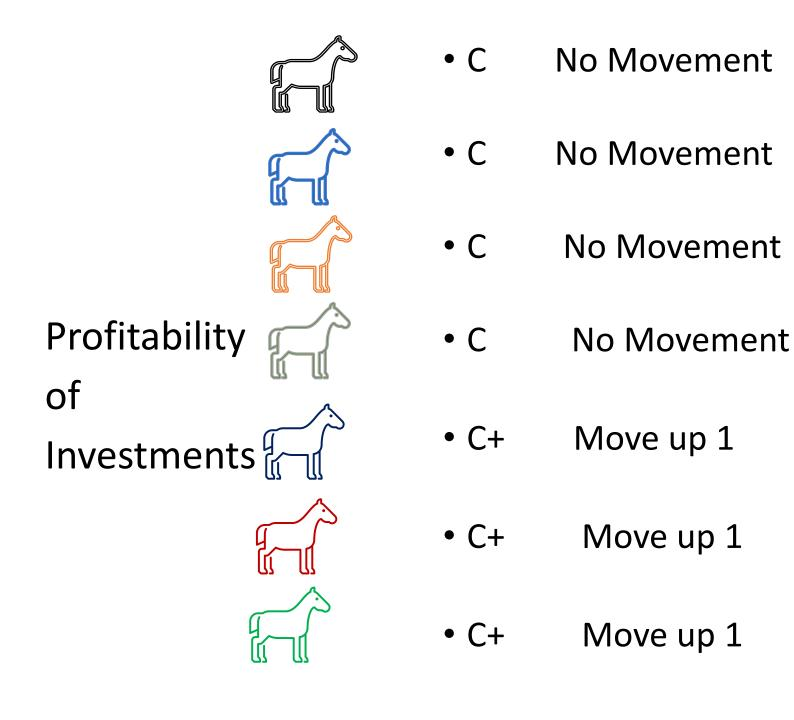








Growth



VXUS



IDEV

SCHF

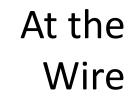
VEA

FIENX

DODFX

TROSX















Results

Win: DODFX (Dodge & Cox Int'l Fund)

Place: FIENX (Fidelity Int'l Enhanced Index Fund)

Show: SCHF (Schwab Int'l Equity ETF)

4th: VEA (Vanguard Developed Markets ETF)

5th: IDEV (iShares Core MSCI Int'l ETF)

6th: TROSX (T. Rowe Price Overseas Fund)

7th: VXUS (Vanguard Total Int'l ETF)

Dodge and Cox International Top Ten Investments:

- 1. Sanofi 3.68%
- 2. UBS 3.57%
- 3. Novartis 3.30%
- 4. Banco Santander 3.20%
- 5. BNP Paribas 3.15%
- 6. Prosus NV 2.79%
- 7. GSIL PLC 2.66%
- 8. Axis Bank 2.58%
- 9. Mitsubishi 2.48%
- 10. TOTAL Energy 2.45%

